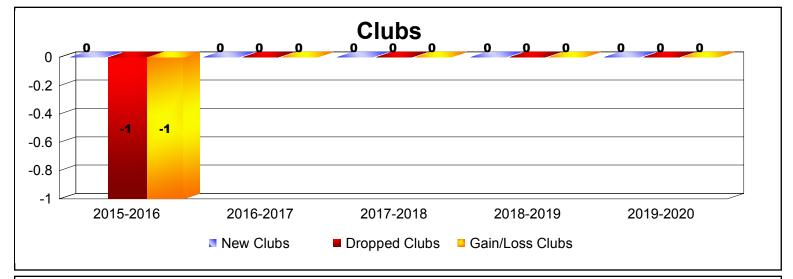
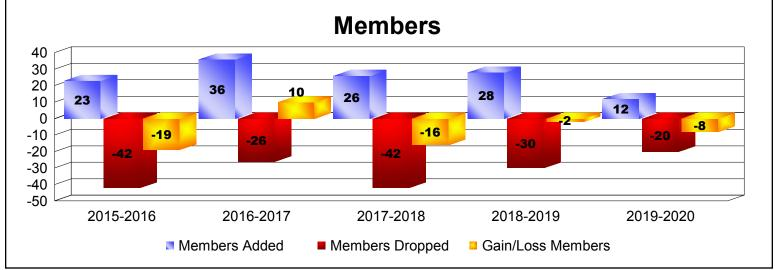
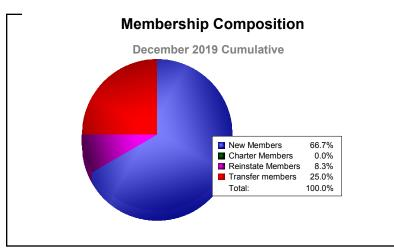
District 19 F IDAHO

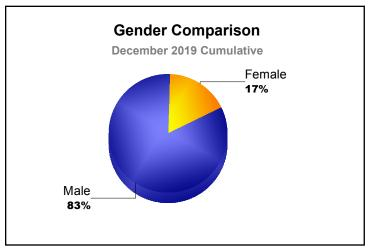
As of December 2019 Cumulative

Year	New Clubs	Dropped Clubs	Gain/ Loss Clubs	New Members	Charter Members	Reinstate Members	Transfer Members	Total Member Added	Total Members Dropped	Gain/ Loss Members
2015-2016	0	-1	-1	22	0	0	1	23	-42	-19
2016-2017	0	0	0	30	0	1	5	36	-26	10
2017-2018	0	0	0	26	0	0	0	26	-42	-16
2018-2019	0	0	0	25	0	0	3	28	-30	-2
2019-2020	0	0	0	8	0	1	3	12	-20	-8
Average	0	0	0	22	0	0	2	25	-32	-7



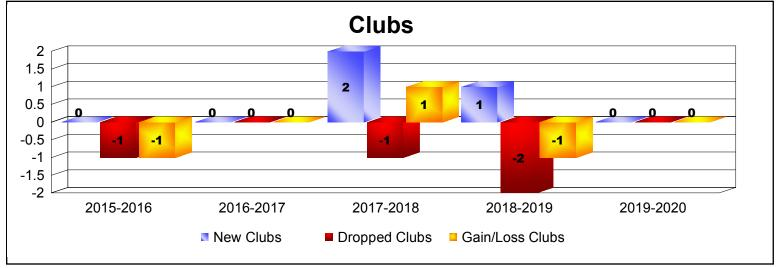


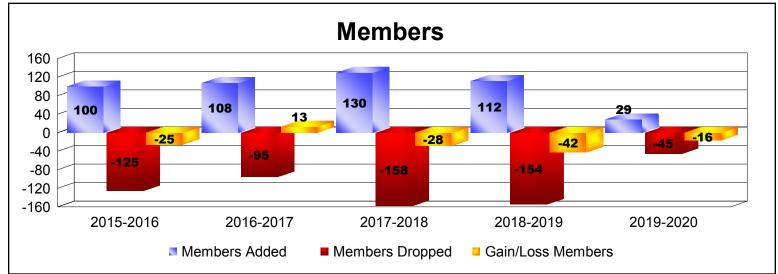


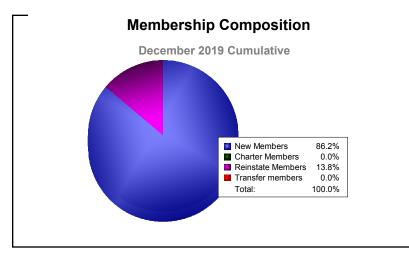


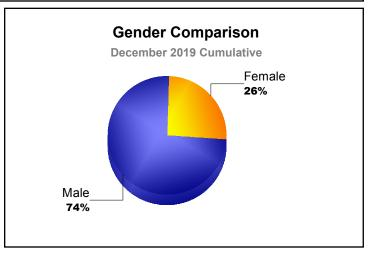
MBR0065 Page 1 of 2 1/6/2020 4:31:36AM

Year	New Clubs	Dropped Clubs	Gain/ Loss Clubs	New Members	Charter Members	Reinstate Members	Transfer Members	Total Member Added	Total Members Dropped	Gain/ Loss Members
2015-2016	0	-1	-1	85	1	12	2	100	-125	-25
2016-2017	0	0	0	104	0	2	2	108	-95	13
2017-2018	2	-1	1	72	52	3	3	130	-158	-28
2018-2019	1	-2	-1	64	29	10	9	112	-154	-42
2019-2020	0	0	0	25	0	4	0	29	-45	-16
Average	1	-1	0	70	16	6	3	96	-115	-20









MBR0065 Page 2 of 2 1/6/2020 4:31:36AM